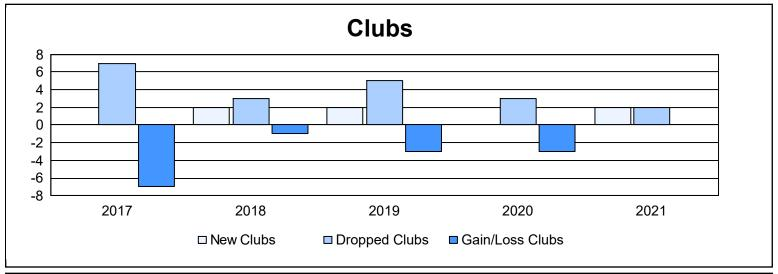
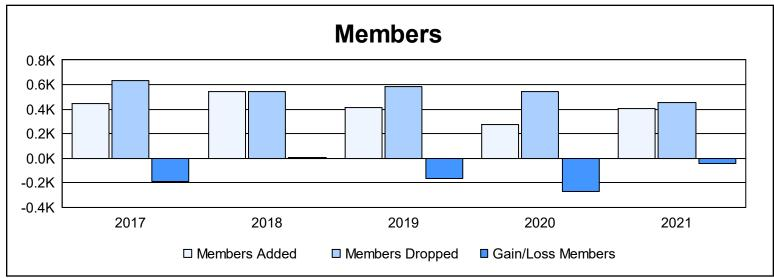
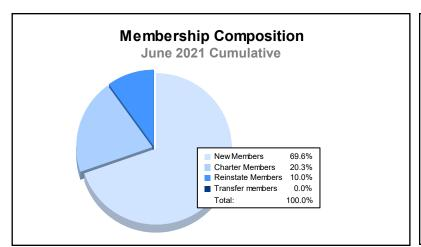
District 356 F

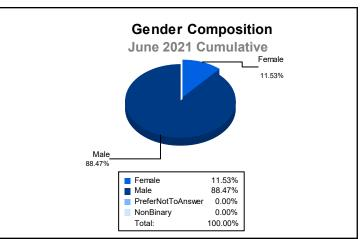
As of June 2021 Cumulative

Year	New Clubs	Dropped Clubs	Gain/ Loss Clubs	New Members	Charter Members	Reinstate Members	Transfer Members	Total Member Added	Total Members Dropped	Gain/ Loss Members
2016-2017	0	7	-7	424	6	15	0	445	632	-187
2017-2018	2	3	-1	465	52	24	6	547	543	4
2018-2019	2	5	-3	355	44	11	3	413	582	-169
2019-2020	0	3	-3	242	3	18	8	271	541	-270
2020-2021	2	2	0	284	83	41	0	408	454	-46
Average	1	4	-3	354	38	22	3	417	550	-134









MBR0065 Page 2 of 2 11/15/2021 2:32:42AM